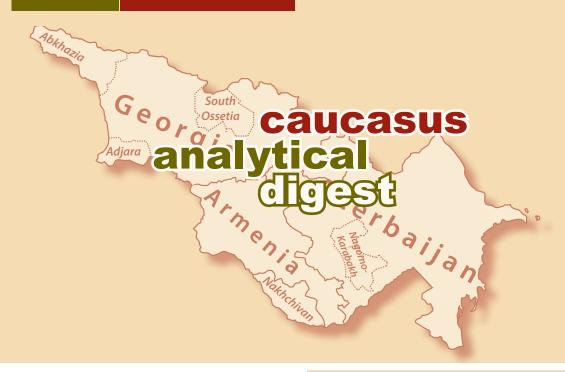
No. 106 25 October 2018



www.laender-analysen.de/cad

www.css.ethz.ch/en/publications/cad.html

POLITICAL REGIME-RELATED COUNTRY RANKINGS

■ A Critical Reflection on the Validity of Political Regime-Related Country Rankings

Special Editor: Heiko Pleines

By Heiko Pleines,	C		
Research Centre for East European Studies at the University of Bremen			
■ DOCUMENTATION			
Political Regime-Related Country Rankings			
Bertelsmann Transformation Index (BTI)	5		
Economist Intelligence Unit: Index of Democracy	6		
Electoral Integrity Project: Perceptions of Electoral Integrity	7		
Freedom House: Freedom in the World	8		
Freedom House: Freedom on the Net	10		
Freedom House: Freedom of the Press	11		
Freedom House: Nations in Transit	12		
Fund for Peace: Fragile States Index (Former Failed State Index)	13		
Institute for Economics and Peace: The Global Peace Index	14		
Institute for Economics and Peace: The Global Terrorism Index	15		
Reporters without Borders: Press Freedom Index	16		
Transparency International: Corruption Perceptions Index (CPI)	17		
World Bank: Worldwide Governance Indicators	18		

This publication has been produced within the Discuss Data-Project (www.discuss-data.net), which is funded by the Deutsche Forschungsgemeinschaft (DFG, German Research Foundation) – grant No. PL 621/3-1 + HO 3987/26-1

2

A Critical Reflection on the Validity of Political Regime-Related Country Rankings

By Heiko Pleines, Research Centre for East European Studies at the University of Bremen

DOI: <10.3929/ethz-b-000298306>

The Nature of the Rankings

Since Freedom House began assessing the extent of freedom in the countries of the world in 1972, the idea of handing out "report card"-style audits to entire states has won increasing numbers of supporters. In the last decade, several organizations launched new projects which systematically and comparatively assess the political state of affairs. As a result, the areas under investigation are being increasingly differentiated and the rating systems are becoming increasingly complex.

Whereas the first Freedom House project, Freedom in the World, only differentiated political and civil rights, the organization's Nations in Transit series, begun in 1995, now encompasses seven topic areas ranging from "democracy and governance", "electoral process", "independent media", "civil society", and "corruption" to "judicial framework and independence". The Bertelsmann Transformation Index, which was introduced in 2003, evaluates nearly 40 indicators. The Global Integrity Report, which was first issued in the same year, tracks almost 300 indicators, but due to this in-depth level of investigation, only covers a smaller number of countries. In addition, there are several rankings that consciously focus only on certain aspects of a political system, such as freedom of the media or corruption.

The increasing number of indicators has also complicated the evaluation process. Whereas the first Freedom House ranking simply offers scores from 1 through 7 and groups all countries of the world into just three categories (free, partly free and unfree), the newer indices are based on composite values which allow for a more differentiated ranking of all countries in the world.

All political country rankings primarily refer to the ideals of democracy, human rights, and the rule of law, and assess the extent to which individual countries meet these ideals. Perfect democracies with rule of law thus receive the highest marks, while dictatorships are generally at the bottom of the tables. Some rankings, however, also take into account the rulers' management qualities or socio-economic indicators and criteria related to economic policy.

Most of the rankings are based on expert assessments. As a rule, one or two experts write up a country study, which is subsequently reviewed and, if deemed necessary, corrected by other experts. The experts are generally well acquainted with the country in question in their capacities as academics or journalists. Alternatively, some indices such as the Corruption Perception Index published by Transparency International evaluate broader expert surveys. As a reaction to the increasing number of indices, the World Bank has created a meta-index. Worldwide Governance Indicators summarize the results of over 30 indices under the heading of a new index.

Valid Data?

While many academics use country rankings in order to compare democratization processes internationally and to identify causal factors in successful transformations, others view such rankings as public-relations stunts or even as misleading.

The limits of their explanatory power can be seen when comparing several indices that purport to measure the same variables. Since 2002, the freedom of the press has been assessed by as many as three independent rankings, namely Freedom of the Press Rating (Reporters without Borders), Nations in Transit—Media, and the Press Freedom Index (both from Freedom House). The significant discrepancies in the development of the individual indices for many countries illustrate the limitations of quantifying the freedom of the press.

Overall, there are three major points of criticism concerning political country rankings. The first problem is that they rely on the subjective appraisals of experts. These experts derive their opinions from journalistic publications and from their own personal assessments as academics, journalists, and business professionals; as a rule, they have no access to other non-public sources. At the same time, the experts, who generally only scrutinize one country, are limited in their ability to draw comparisons between different countries. Therefore, there is no guarantee that two experts assessing different countries that are on the same level of development will award the same ranking to their respective countries.

Because of changing experts and revisions of underlying criteria and indicators most rankings are also not comparable over time for the same country. Diego Giannone (2010) demonstrates this point exemplarily in an analysis of changes in the questionnaire of the Freedom House ranking. Moreover, a systematic analysis of Freedom House scores

with rankings in other indices conducted by Nils Steiner (2014) comes to the conclusion that overall his analysis supports "the view of those who have argued that the FH scores would tend to favor US allies and/or disfavor major antagonists of the US government." This point has been further elaborated by Sarah Sunn Bush (2017), who claims that the Freedom House ranking in fact offers information on "how U.S. elites perceive other countries' political systems."

Kyle L. Marquardt (2017) argues that "the key assumption of expert-coded datasets is that the consensus opinion of experts represents a reasonable approximation of a given concept's 'true value.' Since experts disagree, incorporating disagreement into the measurement of a concept is a necessary step in creating expert-coded datasets, and a step which precedes aggregating low-level variables into higher level concepts such as democracy."

The World Bank also tones down the applicability of its Worldwide Governance Indicators in the fine print. The section on "frequently asked questions" states that changes in country rankings over time may be caused by four different factors. Three of these are related to changes in surveying methods and are not connected to the development of the country in question. In conclusion, it is stated that two of these factors "typically only have very small effects on changes".

The second problem of country rankings is the index construction. Often far-reaching assessments are drawn from a relatively low number of specific indicators. Moreover, the selection and weighting of the individual indicators has necessarily a subjective dimension and can influence the final index value considerably. That means the rankings do not simply state facts. They in fact claim that some aspects of political systems are more important than others and they try to have an impact on public debates through publication of their rankings. Again the study by Diego Giannone (2010) presents related criticism in a concise way.

A third problem of country rankings is the focus on precise scores and ranks, which suggest an accurateness which is simply not given. Often insignificant differences in the scores of individual dimensions of the rankings can move countries up or down several places. Bjørn Høyland et.al. (2012) have studied the uncertainty inherent in the estimation of scores. In this respect they praise the approach by Freedom House: "The classification of countries into groups based on the index score is in our view a better strategy than providing complete country rankings based on the same index score. While complete country rankings are very uncertain, the allocation of countries into groups is a much less uncertain endeavour, provided that one is willing to accept a limited number of groups."

Conclusion

In summary the validity of country rankings is limited and results need to be assessed critically. This is why, for example, the World Bank declares: "We recognize there are limitations to what can be achieved with this kind of cross-country, highly-aggregated data. Therefore, this type of data cannot substitute for in-depth, country-specific governance diagnostics as a basis for policy advice to improve governance in a particular country, but should rather be viewed as a complementing tool." This is probably also why most organizations supply extensive country studies together with their country rankings. These, however, generally tend to be disregarded by the media and the general public. A major problem of country ratings is thus that shorthand representations in the news media overstretch the explanatory power of such indices.

Documentation

The following documentation offers an overview of the major political country rankings and their evaluation of the three countries of the South Caucasus. Each ranking is briefly introduced based on information provided online by the institution responsible for the ranking. Please follow the respective links for further information on the rankings. For each ranking the development of the values of the three South Caucasian countries is indicated in tables and graphs.

About the Author

Heiko Pleines is Head of the Department of Politics and Economics at the Research Centre for East European Studies and Professor of Comparative Politics at the University of Bremen. He has been working as an independent country expert for the Bertelsmann Transformation Index, Global Integrity and Transparency International.

The full dataset has been prepared for the Discuss Data project and will be available online at <<u>www.discuss-data.net</u>>. Heiko Pleines is head of the Discuss Data Project, which is funded by the German Research Foundation (DFG, grant No. PL 621/3-1 + HO 3987/26-1).

Bibliography

- Staffan Andersson, Paul M. Heywood (2009): The politics of perception: use and abuse of Transparency International's approach to measuring corruption, in: Political Studies, 57(4), 746–767.
- Carmen R. Apaza (2009): Measuring governance and corruption through the worldwide governance indicators. Critiques, responses, and ongoing scholarly discussion, in: PS: Political Science & Politics, 42(1), 139–143.
- Matthijs Bogaards (2012): Where to draw the line? From degree to dichotomy in measures of democracy, in: Democratization 19(4), 690–712.
- Alexander Cooley and Jack Snyder (2015): Ranking the World: grading states as a tool of global governance, Cambridge University Press.
- Diego Giannone (2010): Political and ideological aspects in the measurement of democracy. The Freedom House case, in: Democratization, 17(1), 68–97.
- Högström, John (2013): Classification and rating of democracy: a comparison., in:Taiwan Journal of Democracy, 9(2), 33–54.
- Bjørn Høyland, Karl Moene, Frederik Willumsen (2012): The tyranny of international index rankings, in: Journal of Development Economics, 97, 1–14.
- Stephen Knack: Measuring corruption in Eastern Europe and Central Asia. A critique of the cross-country indicators. Washington, DC: World Bank 2006 (World Bank Policy Research Working Paper No. 3968).
- Hadi Strømmen Lile (2017): Lost in operationalisation: developing legally relevant indicators, questions and benchmarks, in: The International Journal of Human Rights, 21(9), 1378–1400.
- Kyle L. Marquardt (2017): Measuring democracy with expert-coded data, in: Comparative Democratization, 15(2), 6+17–21.
- Gerardo L. Munck (2011): Measuring Democracy. Framing a needed debate, in: Comparative Democratization (APSA), 9(1), 1–7.
- Nils D. Steiner (2014): Comparing Freedom House Democracy Scores to Alternative Indices and Testing for Political Bias: Are US Allies Rated as More Democratic by Freedom House?, in: Journal of Comparative Policy Analysis, 18(4), 329–349.
- Sarah Sunn Bush (2017): The Politics of Rating Freedom: Ideological Affinity, Private Authority, and the Freedom in the World Ratings, in: Perspectives on Politics, 15(3), 711–731.
- Carl J. Bon Tempo (2011): From the Center-Right: Freedom House and Human Rights in the 1970s and 1980s, in: Akira Iriye, Petra Goedde and William I. Hitchcock (eds.): The Human Rights Revolution. An International History, Oxford University Press.
- Jan Teorell (2011): Over time, across space. Reflections on the production and usage of democracy and governance data, in: Comparative Democratization (APSA), 9(1), 7–11.
- Sebastian Ziaja (2012): What Do Fragility Indices Measure? Assessing Measurement Procedures and Statistical Proximity, in: Gert Pickel, Susanne Pickel (eds): Indizes in der Vergleichenden Politikwissenschaft, Wiesbaden: Springer VS, 39–65.

DOCUMENTATION

Political Regime-Related Country Rankings

This documentation aims to include all global country rankings related to political regimes and sub-categories of political regimes which:

- Assign scores in the form of numbers,
- Are based on an elaborated methodology which is documented,
- Include countries of the South Caucasus region,
- Are published regularly covering a period of several years since the end of the Soviet Union, i.e. since 1992.

For all rankings, which fulfil the selection criteria, the general or total scores of the South Caucasus countries have been included in this documentation. The scores provided by the original source have been copied without any changes to the values. Later revisions of earlier data have been incorporated as of September 2018.

When using the ranking data it is important to check whether the year indicated in the ranking refers to the year covered by the ranking or to the year of publication. The respective information is given for each ranking in the following documentation.

There is a controversial debate about the reliability, validity and informative value of country rankings. A brief introduction to this debate is given in the preceding article. It also includes an extensive bibliography of academic literature on the validity of political regime-related country rankings.

Bertelsmann Transformation Index (BTI)

Prepared by: Bertelsmann Foundation (Gütersloh, Germany)

Since: 2003

Frequency: Every two years

The years indicated in the ranking refer to the year of publication. The scores cover the period up to January of the

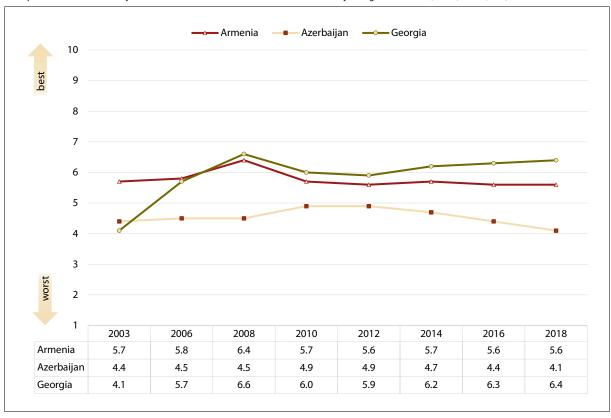
preceding year, i.e. the 2018 value is for the period from February 2015 to January 2017.

Countries included: 116 (2003), 129 (since 2005)

URL: http://www.bti-project.org/en/index/methodology/

Figure 1: Bertelsmann Transformation Index (BTI): BTI Status Index

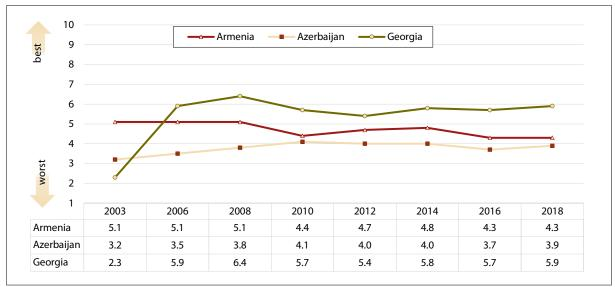
The Status Index, with its two analytic dimensions of political and economic transformation, identifies where each of the 129 countries stand on their path toward democracy under the rule of law and a social market economy. Range of scores: 1 (worst) to 10 (best)



Source: < https://www.bti-project.org/en/home/>

Figure 2: Bertelsmann Transformation Index (BTI): BTI Management Index

Focusing on the quality of governance, the Management Index assesses the acumen with which decision-makers steer political processes. Range of scores: 1 (worst) to 10 (best)



Source: https://www.bti-project.org/en/home/

Economist Intelligence Unit: Index of Democracy

Prepared by: Economist Intelligence Unit (London, Great Britain)

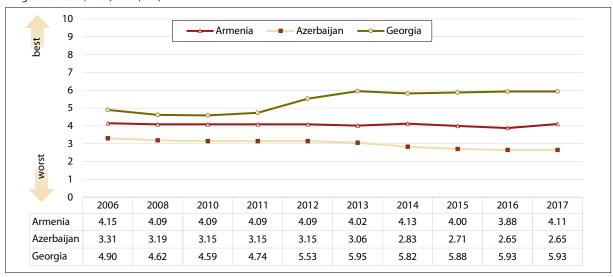
Established: 2007

Frequency: 2006, 2008, annually since 2010

The years indicated in the ranking refer to the year covered. Countries included: at present 165 states and 2 territories URL: https://www.eiu.com/topic/democracy-index

Figure 3: Economist Intelligence Unit: Index of Democracy

Range of scores: 0 (worst) to 10 (best)



Source: < https://www.eiu.com/topic/democracy-index>

Electoral Integrity Project: Perceptions of Electoral Integrity

Prepared by: Electoral Integrity Project (Harvard University and the University of Sydney)

Established: 2013

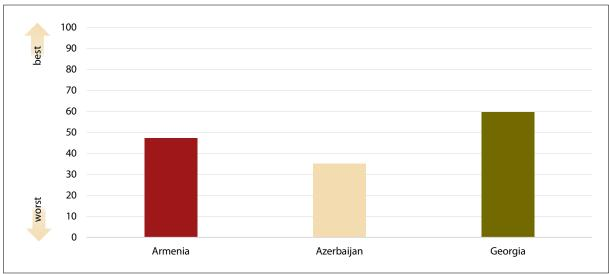
Frequency: irregular (depending on national election cycles)

Countries included: 107 (2017)

URL: https://www.electoralintegrityproject.com/

Figure 4: Electoral Integrity Project: Perceptions of Electoral Integrity (Score)

Range of scores: 0 (worst) to 100 (best)



Source: https://dataverse.harvard.edu/dataverse/PEI

Table 1: Electoral Integrity Project: Perceptions of Electoral Integrity

Range of scores: 0 (worst) to 100 (best)

	election years	score	rank	category
Armenia	2013, 2017	47.38868141	116	Low
Azerbaijan	2013, 2015	35.1829443	147	Very Low
Georgia	2012, 2013, 2016	59.7203331	62	High

Freedom House: Freedom in the World

Prepared by: Freedom House (Washington, USA)

Established: 1972 Frequency: Annual

The years indicated in the ranking refer to the year of publication. The scores cover the respective preceding year, i.e.

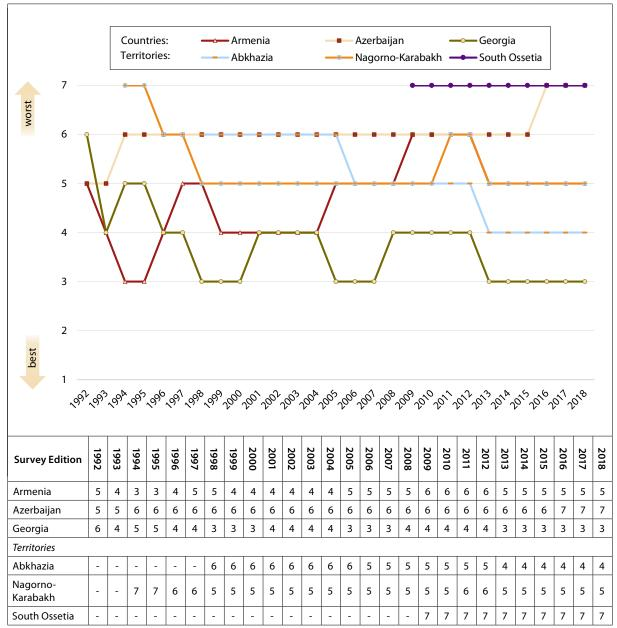
the 2018 value is for January to December 2017.

Countries included: 195 countries and 14 territories (2017)

URL: https://freedomhouse.org/report/methodology-freedom-world-2017>

Figure 5: Freedom House: Freedom in the World—Political Rights

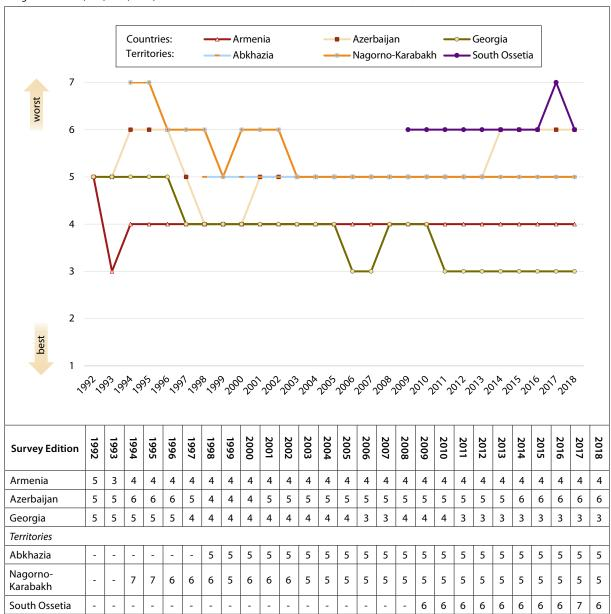
Range of scores: 1 (best) to 7 (worst)



Source: https://freedomhouse.org/sites/default/files/FH_Country_and_Territory_Ratings_and_Statuses_1972-2016_1.xls

Figure 6: Freedom House: Freedom in the World—Civil Liberties

Range of scores: 1 (best) to 7 (worst)



 $Source: < \underline{https://freedomhouse.org/sites/default/files/FH_Country_and_Territory_Ratings_and_Statuses_1972-2016_1.xls> \\ \\ + \underline{https://freedomhouse.org/sites/default/files/FH_Country_and_Territory_Ratings_and_Statuses_1972-2016_1.xls> \\ + \underline{https://freedomhouse.org/sites/default/files/FH_Country_and_Territory_And_Territory_And_Territory_And_Territory_And_Territory_And_Territory_And_Territory_And_Territory_And_Territory_And_Territory_And_Territory_And_Territory_And_Territory_And_Territory_And_Territory_And_Territory_And_Territory_And_Territory_And_Territory_And_Territory_And_Territory_And_Territory_And_Territory_And_Territory_And_Territory_And_Territory_And_Territory_And_Territory_And_Territory_And_Territory_And_Territory_And_Territory_And_Territory_And_Territory_And_Territory_And_Territory_And_Territory_And_Territory_And_Territory_And_Territory_And_Territory_And_Territory_And_Territory_And_$

Freedom House: Freedom on the Net

Prepared by: Freedom House (Washington, USA)

Established: 2011 Frequency: Annual

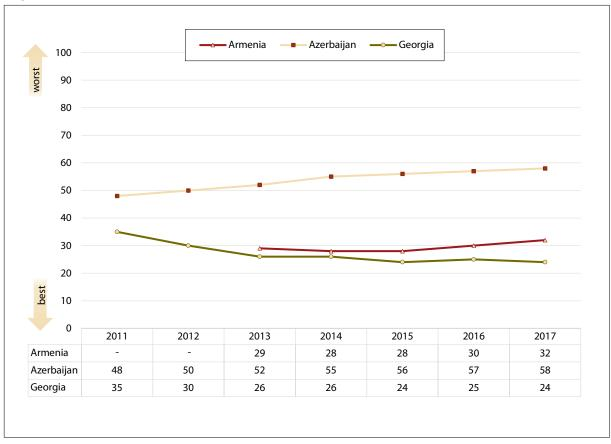
The ranking covers about 12 months up to the summer of the indicated year.

Countries included: 65 (2017)

URL: https://freedomhouse.org/report/freedom-net-methodology

Figure 7: Freedom House: Freedom on the Net

Range of scores: 0 (best) to 100 (worst)



Source: https://freedomhouse.org/report/freedom-net-2017>

Freedom House: Freedom of the Press

Prepared by: Freedom House (Washington, USA)

Established: 1980 Frequency: Annual

The years indicated in the ranking refer to the year of publication. The scores cover the respective preceding year, i.e.

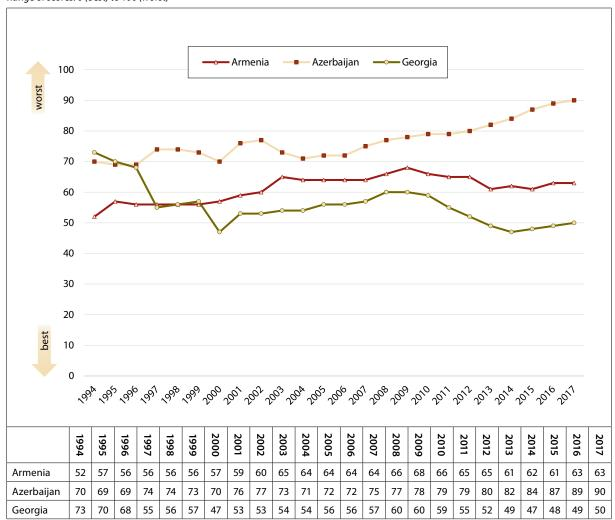
the 2017 value is for January to December 2016.

Countries included: 199 countries and territories (2017)

URL: https://freedomhouse.org/report/freedom-press-2017-methodology

Figure 8: Freedom House: Freedom of the Press

Range of scores: 0 (best) to 100 (worst)



Source: https://freedomhouse.org/sites/default/files/FOTP1980-FOTP2017_Public-Data.xlsx

Freedom House: Nations in Transit

Prepared by: Freedom House (Washington, USA)

Established: 1997 Frequency: Annual

The years indicated in the ranking refer to the year of publication. The scores cover the respective preceding year, i.e.

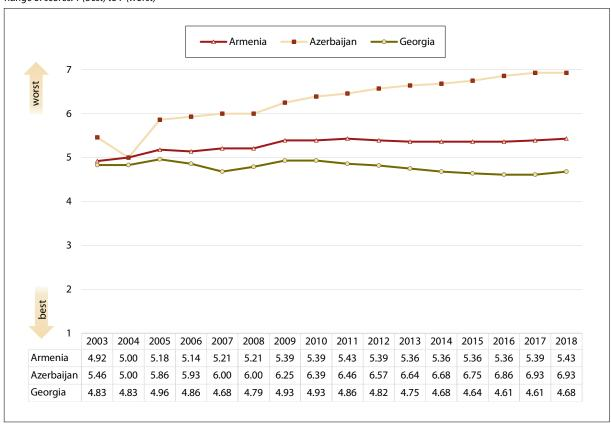
the 2018 value is for January to December 2017.

Countries included: 29

URL: https://freedomhouse.org/report/nations-transit-methodology

Figure 9: Freedom House: Nations in Transit—Democracy Score

Range of scores: 1 (best) to 7 (worst)



 $\textit{Source:} < \underline{\text{https://freedomhouse.org/report/nations-transit/nations-transit-2003}} > \\$

Fund for Peace: Fragile States Index (Former Failed State Index)

Prepared by: Fund for Peace—FFP (Washington, USA)

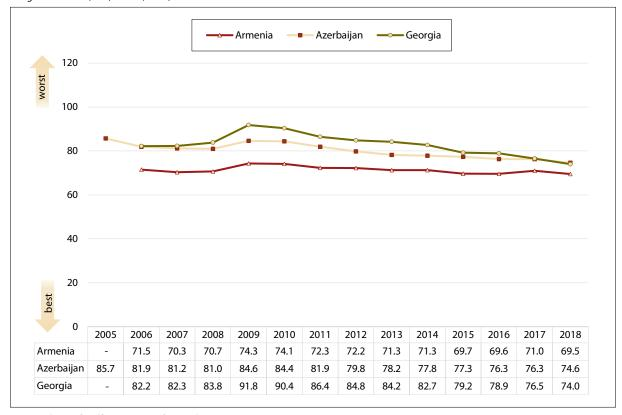
Established: 2005 Frequency: annually

The years indicated in the ranking refer to the year of publication. The scores cover the respective preceding year, i.e.

the 2018 value is for January to December 2017. Countries included: 75 (2005), 146 (2006), 178 (2015) URL: http://fundforpeace.org/fsi/methodology/

Figure 10: Fund for Peace: Fragile States Index

Range of scores: 0 (best) to 120 (worst)



 $Source: <\!\!\underline{\text{http://fundforpeace.org/fsi/excel/}}\!\!>$

Institute for Economics and Peace: The Global Peace Index

 $Prepared \ by: Institute \ for \ Economics \ and \ Peace \ (Sydney, Australia) \ with \ support \ from \ the \ Economist \ Intelligence \ Unit.$

Established: 2006, data only available since 2008

Frequency: annually

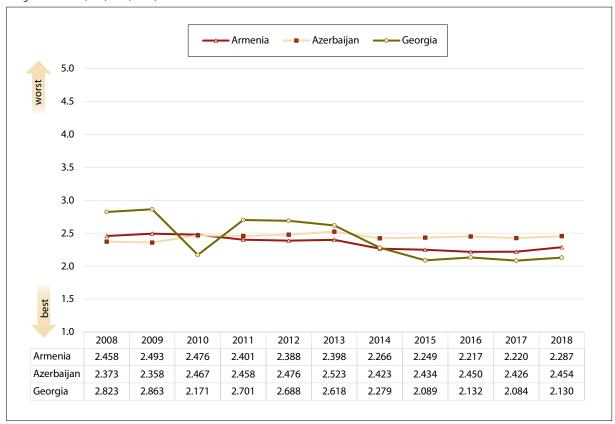
The years indicated in the ranking refer to the year of publication. The scores cover the respective preceding year, i.e. the 2018 value is for January to December 2017.

Countries included: 163 (2018)

URL: http://visionofhumanity.org/indexes/global-peace-index/

Figure 11: Institute for Economics and Peace: The Global Peace Index

Range of scores: 1 (best) to 5 (worst)



 $\textit{Source:} < \underline{\text{http://visionofhumanity.org/indexes/global-peace-index/}} > \underline{\text{http://visionofhumanity.org/}} > \underline{\text{htt$

Institute for Economics and Peace: The Global Terrorism Index

Prepared by: Institute for Economics and Peace (Sydney, Australia) with data from the Global Terrorism Database compiled at the University of Maryland (USA).

Established: 2002 Frequency: annually

The years indicated in the ranking refer to the year of publication. The scores cover the respective preceding year, i.e. the 2017 value is for January to December 2016.

Countries included: 163 (2017)

URL: http://visionofhumanity.org/indexes/terrorism-index/

Figure 12: Institute for Economics and Peace: The Global Terrorism Index

Range of scores: 0 (best) to 10 (worst)



Source: http://visionofhumanity.org/indexes/terrorism-index/

Reporters without Borders: Press Freedom Index

Prepared by: Reporters without Borders (Paris, France)

Established: 2002 Frequency: Annual

The ranking covers about 12 months up to the summer of the indicated year.

Countries included: 180 (2017)

Range of scores: 0 (best) to 100 (worst) (since 2013) URL: https://rsf.org/en/detailed-methodology

Figure 13: Reporters without Borders: Press Freedom Index

Range of scores: 0 (best) to 100 (worst)



Source: <https://rsf.org/en/ranking_list/archive>

Transparency International: Corruption Perceptions Index (CPI)

Prepared by: Transparency International (Berlin, Germany)

Established: 1995 Frequency: Annual

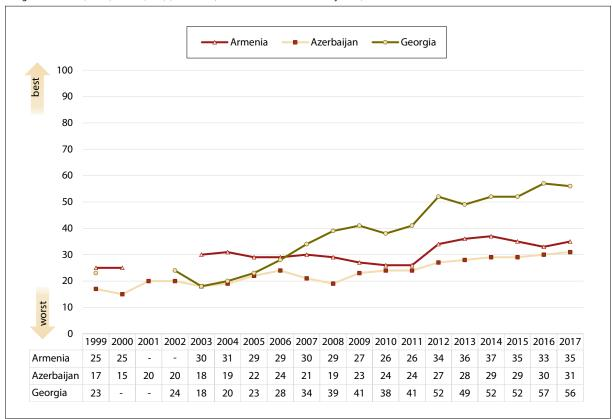
The years indicated in the ranking refer to the year covered, up to 2012 to the indicated year and the preceding year.

Countries included: 176 (2017)

URL: https://www.transparency.org/news/feature/corruption_perceptions_index_2016>

Figure 14: Transparency International: Corruption Perceptions Index (CPI)

Range of scores: 0 (worst) to 100 (best) (since 2012, earlier values have been adjusted)



 $Source: <\!\!\underline{\text{https://www.transparency.org/research/cpi/overview}}\!\!>$

World Bank: Worldwide Governance Indicators

Prepared by: World Bank (Washington, USA)

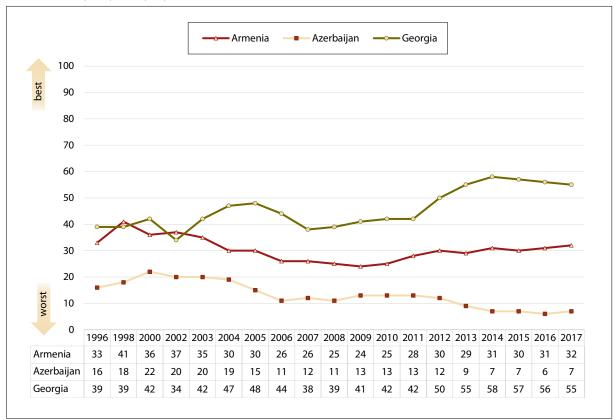
Established: 1996

Frequency: Until 2002 every two years, since 2002 annually. The years indicated in the ranking refer to the year covered. Countries included: 214 countries and territories (2016)

URL: "> URL: URL: URL: URL: URL: URL: <a href="http://info.worldb

Figure 15: World Bank: Worldwide Governance Indicators—Voice and Accountability

Percentile Rank: 0 (worst) to 100 (best)



Source: http://info.worldbank.org/governance/wgi/#home

Figure 16: World Bank: Worldwide Governance Indicators—Rule of Law

Percentile Rank: 0 (worst) to 100 (best)

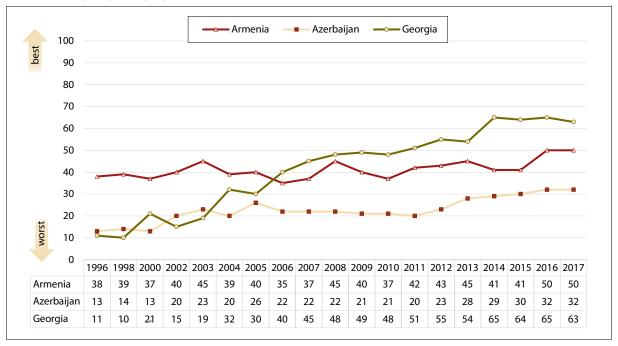
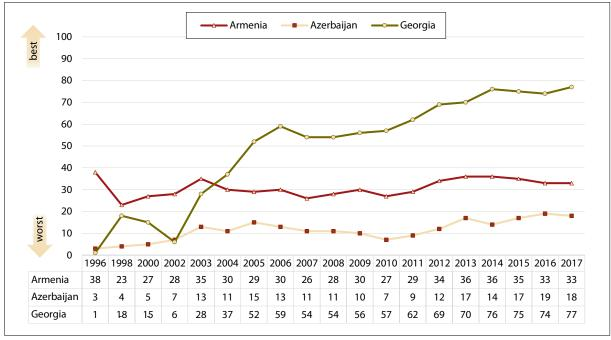


Figure 17: World Bank: Worldwide Governance Indicators—Control of Corruption

Percentile Rank: 0 (worst) to 100 (best)



Source: http://info.worldbank.org/governance/wgi/#home

ABOUT THE CAUCASUS ANALYTICAL DIGEST

Editors

Lusine Badalyan (Giessen University), Bruno De Cordier (Ghent University), Farid Guliyev (Independent Scholar and Lecturer, Baku), Diana Lezhava (Center for Social Sciences, Tbilisi), Lili Di Puppo (National Research University – Higher School of Economics, Moscow), Jeronim Perović (University of Zurich), Heiko Pleines (University of Bremen), Abel Polese (Dublin City University and Tallinn University of Technology), Licínia Simão (University of Coimbra), Tinatin Zurabishvili (CRRC-Georgia, Tbilisi)

Corresponding Editor

Heiko Pleines, Research Centre for East European Studies at the University of Bremen, pleines@uni-bremen.de

Lavout

Matthias Neumann, Research Centre for East European Studies at the University of Bremen, fsopr@uni-bremen.de

About the Caucasus Analytical Digest

The Caucasus Analytical Digest (CAD) is a monthly internet publication jointly produced by the CRRC-Georgia (<http://crrc.ge/en/>), the Research Centre for East European Studies at the University of Bremen (<www.forschungsstelle.uni-bremen.de>), the Center for Security Studies (CSS) at ETH Zurich (<www.css.ethz.ch>), the Center for Eastern European Studies (CEES) at the University of Zurich (<www.cees.uzh.ch>), and the German Association for East European Studies (DGO). The Caucasus Analytical Digest analyzes the political, economic, and social situation in the three South Caucasus states of Armenia, Azerbaijan and Georgia within the context of international and security dimensions of this region's development. All contributions to the Caucasus Analytical Digest undergo a fast-track peer review.

To subscribe or unsubscribe to the Caucasus Analytical Digest, please visit our web page at http://www.css.ethz.ch/en/publications/cad.html

An online archive with indices (topics, countries, authors) is available at <www.laender-analysen.de/cad>

Participating Institutions

Center for Security Studies (CSS) at ETH Zurich

The Center for Security Studies (CSS) at ETH Zurich is a center of competence for Swiss and international security policy. It offers security policy expertise in research, teaching, and consultancy. The CSS promotes understanding of security policy challenges as a contribution to a more peaceful world. Its work is independent, practice-relevant, and based on a sound academic footing.

The CSS combines research and policy consultancy and, as such, functions as a bridge between academia and practice. It trains highly qualified junior researchers and serves as a point of contact and information for the interested public.

Research Centre for East European Studies at the University of Bremen

Founded in 1982, the Research Centre for East European Studies (Forschungsstelle Osteuropa) at the University of Bremen is dedicated to the interdisciplinary analysis of socialist and post-socialist developments in the countries of Central and Eastern Europe. The major focus is on the role of dissent, opposition and civil society in their historic, political, sociological and cultural dimensions.

With a unique archive on dissident culture under socialism and with an extensive collection of publications on Central and Eastern Europe, the Research Centre regularly hosts visiting scholars from all over the world.

One of the core missions of the institute is the dissemination of academic knowledge to the interested public. This includes regular e-mail newsletters covering current developments in Central and Eastern Europe.

CRRC-Georgia

CRRC-Georgia is a non-governmental, non-profit research organization, which collects, analyzes and publishes policy relevant data on social, economic and political trends in Georgia. CRRC-Georgia, together with CRRC-Armenia and CRRC-Azerbaijan, constitutes a network of research centers with the common goal of strengthening social science research and public policy analysis in the South Caucasus.

Center for Eastern European Studies (CEES) at the University of Zurich

The Center for Eastern European Studies (CEES) at the University of Zurich is a center of excellence for Russian, Eastern European and Eurasian studies. It offers expertise in research, teaching and consultancy. The CEES is the University's hub for interdisciplinary and contemporary studies of a vast region, comprising the former socialist states of Eastern Europe and the countries of the post-Soviet space. As an independent academic institution, the CEES provides expertise for decision makers in politics and in the field of the economy. It serves as a link between academia and practitioners and as a point of contact and reference for the media and the wider public.